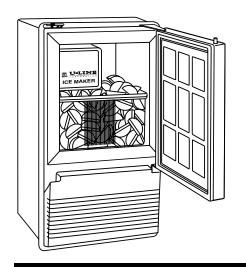
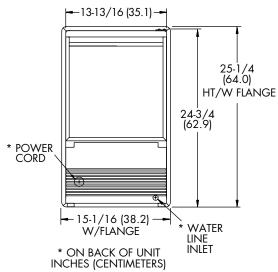
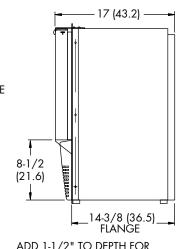


ICE MAKER

Model WH95TP







ADD 1-1/2" TO DEPTH FOR WATER LÍNE CONNECTION

FEATURES

High ice production

No drain required

Front vented for built-in installation 3.

Corrosive resistant components 4.

5. UV resistant components

6. Conserves water

7. Conserves energy

Field reversible door with zero clearance 8. door swing

Adjustable temperature control

10. 1/2 inch wide flange

BENEFITS

Produces up to 23 lbs. of ice per day, and stores 12 lbs.

Can be easily installed and built into any convenient location. Only needs

1/4 inch outside diameter water line connection.

No need for extra fans, air space, or special venting to the outside of the cabin.

Do not obstruct front grille.

Hinges and fasteners are stainless steel to resist corrosion.

Metal door frame and handle, and specially coated grille withstand adverse

effects caused by the sun.

Only 2-3/4 gallons of water required to produce approximately 22 lbs. of ice.

Uses less electricity than a 75-watt light bulb.

Fits any location, easy access.

Permits adjustment of daily ice rate.

Surrounds front of cabinet for easy mounting in surrounding cabinets.

ADDITIONAL FEATURES:

- See through, removable ice bucket
- Travel pin keeps door securely closed
- Available in 110/115V 60 cycle or 220/230V 50/60 cycle
- Shipping weight: 65 lbs.
- White vinyl clad steel cabinet and door



8900 N. 55th Street Milwaukee, Wisconsin 53223 (414) 354-0300 FAX (414) 354-7905 www.u-line.com

All specifications subject to change without notice.

KCC Printed in U.S.A. P/N SS-WH95TF